Characteristics

- NXP i.MX 8M Nano ARM® Cortex®-A53 Solo/Dual/ Quad @1500MHz & ARM® Cortex®-M7 @650MHz
- TFT MIPI-DSI, alternative LVDS
- 3D hardware acceleration
- Touch (4-wire/ PCAP Touch) via I²C
- up to 8GB DDR3L RAM,
- 512MB SLC NAND Flash or 32GB eMMC
- Audio Line In/Out, Mic, Headphone or I²S
- USB 2.0 OTG, MIPI-CSI
- 2x Gigabit Ethernet or RGMII
- 2x SPI, 4x I²C, 4x Serial, CAN
- I/O, PWM, 2x SDIO (SD-Card), RTC
- 5V with 2W typ.
- 0°C +70°C (-20°C/ -40°C +85°C)
- 2x 100pin, height 1.5mm up to 3mm
- Available up to minimum 2029

Description

The heterogeneous multi-core processor consists of up to four ARM® Cortex®-A53 cores (1.5GHz) and an additional Cortex®-M7 for real-time processing. Displays can be connected either via a MIPI-DSI interface (4 lanes) or via LVDS (2 channels). The maximum resolution is FullHD.

The i.MX 8M Nano has OpenGL 2.1 / 3.0 / 3.1 and OpenCL 1.2. This unit offers enough performance for a modern user interface. In addition to Secure Boot (protection of the system against manipulation and protection of the software against decryption), an additional security chip (NXP A71CH Plug & Trust Secure Element) offers further security for IoT connections.

The customer can program the certificates himself, alternatively F&S Elektronik Systeme offers this as a service.

The PicoCore™ standard (35x40 mm) uses two connectors (Hirose DF40C) with 100 pins each. This enables a compact design and a small board-to-board distance (1.5-4mm).

With the F&S project guarantee, F&S Elektronik Systeme accompanies customers from the start of the project to the successful completion of the project.

On-Board Operating System



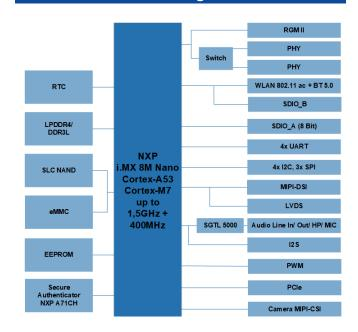
The operating system Linux (with support for Buildroot and Yocto) was ported by the experienced software team from F & S Elektronik

Syteme. The drivers have been adapted and tested for all interfaces. Different memory sizes and different displays are supported. Finished drivers exist for numerous touch controllers. An adapted FreeRTOS and various "bare metal" examples are available for the Cortex®-M7. Communication between Cortex®-M7 and Cortex®-A53 has been implemented and tested. The Cortex®-M7 can process real-time tasks shortly after switching on.

Original Size



Block Diagram



Starterkit

The starter kit consists of a base board with attached PicoCore ™ MX8MN, a cable set and access data to the download area of F&S.

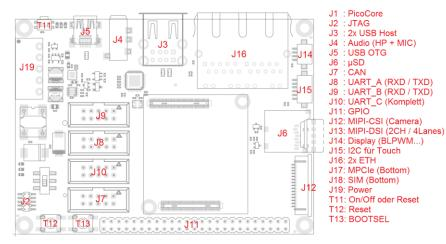
The forum with over 3000 registered customers offers sample programs and is online 24/7 for your support requests.


In addition, there are various workshops (including security, asymmetric multiprocessing), so that a quick and easy development start is possible.

Documents for hardware and software development and free support by the experienced engineers of F&S Elektronik Systeme GmbH are available.



PicoCore™MX8MN Baseboard





Workshops

We offer various Linux workshops to get you started.

- · Linux on F&S modules
- · Linux Qt5 workshop
- · Linux Asymmetric multiprocessing
- Linux Secure Boot

You can find detailed information on our website.

Standard Versions/ Order Notations

PicoCoreMX8MN-V1-LIN

Cortex®-A53 – 1.5 GHz Solo-Core, 256MB RAM, 256MB NAND Flash, I2S (Audio), Ethernet, MIPI-DSI, 0°C - +70°C, Linux

PicoCoreMX8MN-V5-LIN

Cortex®-A53 – 1.5 GHz Quad-Core, 512MB RAM, 4GB eMMC Flash, Audio, Ethernet, CAN, 2x LVDS, 0°C - +70°C, Linux

Minimum Order Quantity for Special Versions:
Customer-specific Software 500 pieces
Assembly Variant 1000 pieces

Technical Data

Power Supply: 5V Power Consumption: 2W typ.

Display: 2x LVDS 24Bit up to FullHD or

MIPI-DSI up to 4 lanes

Camera: MIPI-CSI up to 4 lanes

Interfaces: 2x Ethernet or RGMII

(Maximum availability, but cannot be used simultaneously due to multiple occupancy of pins, please refer to list in

2x SPI, 2x SDIO, 8x PWM, Watchdog, 1x SPDIF, 1x ESAI, 1x SAI,1x SSI,

RAM: DDR3L up to 8GB

hardware documentation.)

Program Memory: SLC NAND up to 512MB

or eMMC up to 32GB Solo/ Dual/ Quad ARM®

Processor: Solo/ Dual/ Quad ARM® Cortex®-A53-1500MHz & Cortex®-M7 -650MHz

Temperature Range: 0°C - +70°C,

(-20°C/ -40°C - +85°C) 35mm x 40mm x 8mm

(LxBxD)

Plug Connector: 2x 100pol Hirose DF40C

Weight: about 10g

Standard Versions/ Order Notations

PicoCore™MX8MN-SKIT-LIN

Size:

Starterkit with PicoCoreMX8MN-V5-LIN, base board, cable kit, access data to BSP and documentation

