

Luocun Industrial zone Nanhai District Foshan city
Guangdong Province China Eail: fsveco@veco.com.cn

廣東省佛山市南海區羅村工業區 郵編:528226

Specification

規格書

品名 (Product Name)	揚聲器 (Speaker)
料號 (Model No.)	P39KUG04XNT-2-W

Revision History			
Version	Date	Description	Author
00	2017/03/27	Creation	LHN
01	2018/02/27	Update No.11	LHN

核準 (Approval)	高紅華	2018/02/27
審查 (Check)	曾憲財	2018/02/27
設計(Designer)	王麗紅	2018/02/27
制作 (Author)	劉紅妮	2018/02/27

VELT Vanson Electronics(Nanhai) Co., Ltd.

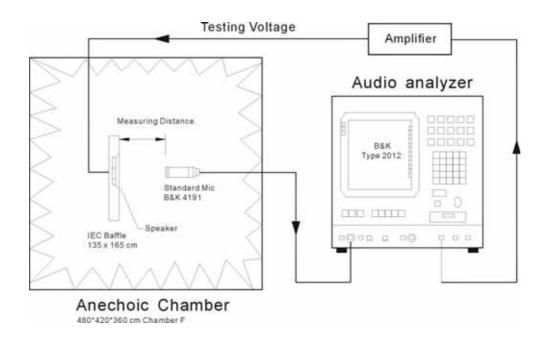
Luocun Industrial zone Nanhai District Foshan city Guangdong Province China

TEL: + 86-757-8126 6388 FAX: + 86-757-8126 6389 E-mail: fsveco@veco.com.cn

1.	MODEL:	P39KUG04XNT-2-W	
2	Cone and edge type:	Cone : Al Edge : PU	
3 Dimension & Weight		Outer Diameter 39 X 39 mm	
		Baffle Opening Φ 23.5 mm	
		Height Refer to drawing Weight 52.3 Grams	
4	Magnet	Materials NdFeB Size ₱ 30*22.5*6 mm	
5.	DC Resistance	4 Ω \pm 15 %, On OHM Meter	
6.	Power Rating	Normal 5.0 Watts Maximum 8 Watts Sine	
		Normal Watts Maximum Watts Square	
7.	Resonant Frequency	250 ± 20 % Hz.	
8.	Output Sound Pressure	78 ± 3 db/ 1.0 Watt • 0.5 Meter	
	Level (S.P.L.)	Average at 800 1000 1200 1500 Hz.	
9.	Frequency Range	FO ~ 20000 Hz. Average SPL - 10 db.	
10.	Distortion	5 % Maximum At 1000 Hz. 1.0 Watt • 0.5 Meter	
11	Waterproof Level	IPX5	
12	Abnormal Sound test	Must be Normal Tested By 4.47 Volts. Sine Wave.	
13	Load Test	Pink noise with HPF(High Pass Filter 235HZ-3db/Oct) 4.47Volts. (RMS.) 96 Hours.	
14	Polarity	Diaphragm shall move Forward while Apply a Positive DC Signal to the " + " or " Marked " Terminal.	
Abo	ve Measuring condition under	temperature : 15~35℃ R.H. 25 ~75%. According to standard GB/T12060.5-2011	
Me	chanical and vibration tes	t	
15	High Temperature	+ 60 ± 2 °C Humidity Random for 96 Hours. (GB2423.2-81)	
16	Low Temperature	− 25 ± 2 °C Humidity Random for 96 Hours. (GB2423.1-81)	
17	Humidity	+ 40 \pm 2 °C Relative Humidity (RH) 90 \sim 95 % 96 Hours.	
18	Vibration	Frequency 30 ± 15 Hz, Amplitude 1.5 mm for 3 Hours. (GB11606.8-89)	
19	Drop test	75 CM free falling on Concrete floor, 10 times. (GB2423. 8-81)	
After test leave speakers at room temperature for 1 hour, SPL shall not deviate by \pm 3 db from pre-test			
Measurement, and meet above spec. item 6. 7. 8. 9. 10.			
	20 Temperature Cycle test		
After test leave speakers at room temperature for 1 hour, SPL shall not deviate by \pm 4 db from pre-test Measurement, and meet above spec. item 6. 7. 8. 9. 10.			
Please refer to next pages for more detailed testing method.			

Test method and User precaution.

- 1. Characteristics measured according to standard GB/T12060.5-2011
 - 1.1 Except other specified, measuring are under Temperature 15~35℃ R.H. 25 ~75%
 - 1.2 Judgement condition Temperature 20 ±2 R.H. 63~67%
 - 1.3 Product shelf life is valid for 12 months only.
- 2. Output Sound Pressure Level (S.P.L.) and distortion testing setup



3. Environment & Mechanical test:

3.1 High Temperature: GB2423.2-81

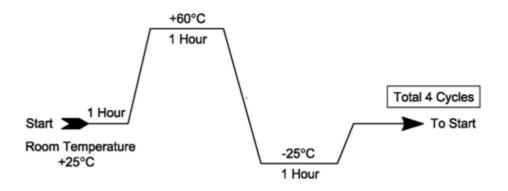
After exposure the speaker in the + 60 ± 2 °C chamber for 96 hours, then leave the speaker at room temperature for 1 hour, the SPL should not deviate by \pm 3 db, and resonant frequency should not deviate by \pm 50 Hz, compare with pre-test measurement.

3.2 Low Temperature: GB2423.1-81

After exposure the speaker in the -25 ± 2 °C chamber for 96 hours, then leave the speaker at room temperature for 1 hour, the SPL should not deviate by \pm 3 db, and resonant frequency should not deviate by \pm 50 Hz, compare with pre-test measurement.

3.3 Temperature cycle: GB5170.18-87

After exposure the speaker in the chamber, temperature cycle setting as below shows, then leave the speaker at room temperature for 1 hour, SPL should not deviate by \pm 3 db, and resonant frequency should not deviate by \pm 80 Hz, compare with pre-test measurement.



3.4 Humidity: GB5170.18-87

After exposure the speaker in the + 40 ± 2 °C, relative humidity 90% ~ 95% chamber for 96 hours, then leave the speaker at room temperature for 6 hours, the SPL should not deviate by ±3 db, and resonant frequency should not deviate by ±50 Hz, compare with pre-test measurement.

3.5 Vibration: GB11606.8-89

Frequency 30 ± 15 Hz, Amplitude 1.5 mm for 3 Hours. After test, SPL shall not deviate by ±3 db from pre-test measurement,

3.6 Load test: GB/T12060.5-2011

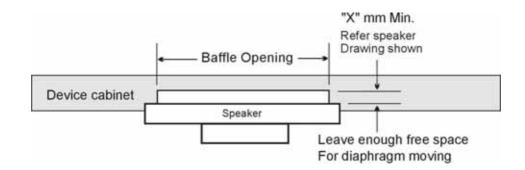
Speaker should not fail after apply 20 \sim 20K Hz Pink noise with HPF rated power input (RMS), 96 hours. After test, SPL shall not deviate by ± 3 db from pre-test measurement,

3.7 Drop test: GB2423. 8-81

75 cm free falling on concrete floor, 10 times. After test, SPL shall not deviate by ± 3 db from pre-test measurement,

4. Mounting precaution

In order to keep speaker work normally, there shall leave enough free space for diaphragm moving, minimum distance required is marked in speaker mechanical drawing.



5. Measuring & standard referenced

Abstract from GB/T12060.5-2011 and IEC 60268-5:2007 methods of measurement for main characteristics of loud speakers.

5.1 Rated sine voltage.

It is stipulated by manufacturer, sine signal voltage that make speaker work continuously in rated frequency range, but the speaker wouldn't be damaged heartily or mechanically. The persist time of the voltage is 1 hour.

5.2 The rated sine power.

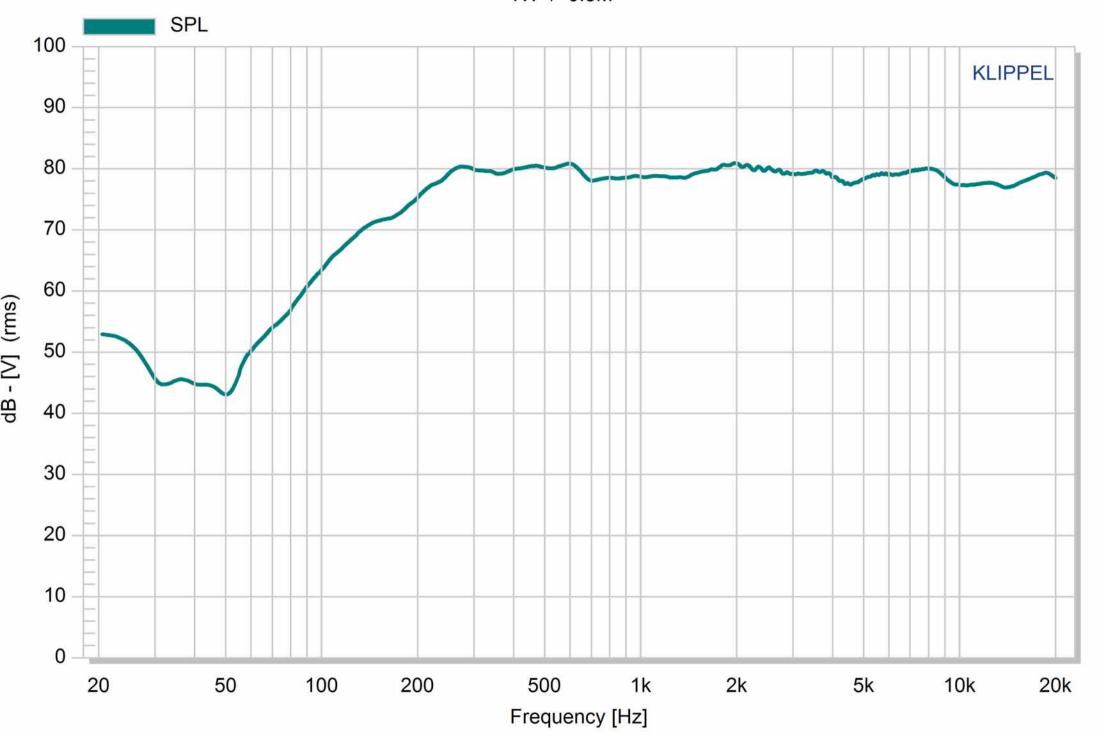
The rated sine power is corresponding with the rated sine voltage, its definition is U_s^2/R , Us indicates the rated sin voltage, R indicates the rated impedance.

5.3 The rated noise power.

The rated noise power is corresponding with the rated noise voltage, its definition is U_n^2/R , Un indicates the rated noise voltage, R indicates the rated impedance.

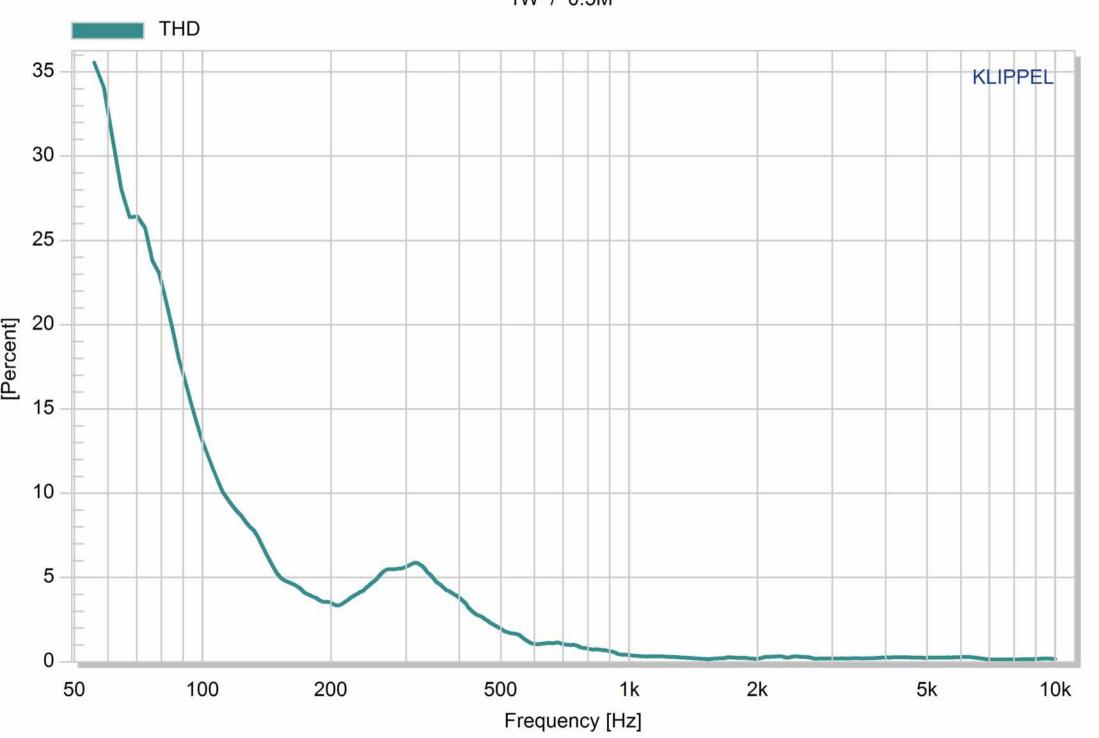
P39KUG04XNT-2-W

1W / 0.5M



P39KUG04XNT-2-W

1W / 0.5M



P39KUG04XNT-2-W

